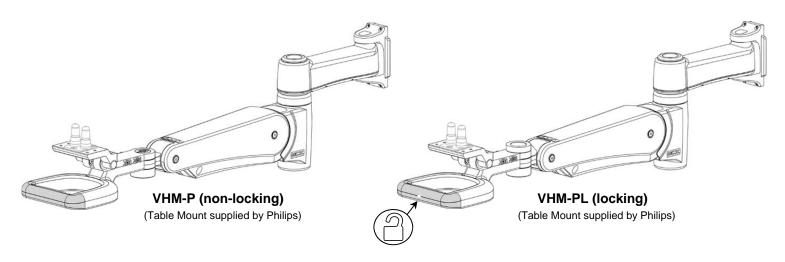
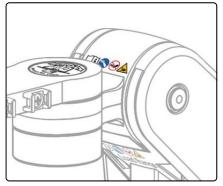


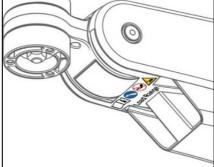
## **Operation Guide**

VHM-P (Non-Locking) and VHM-PL (Locking) Variable Height Arm with 8"/20.3cm or 14"/35.6cm Extension For Philips IntelliVue MP5/20/30/40/50, MX400/450/500/550/600/700/800

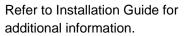


## Safety Label Locations (VHM-P Series Arms)











Remove the device only when the arm is at the highest position.



Do not remove the device when the arm is in a lowered position.



Potential pinch point that may cause personal injury.

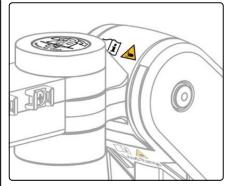


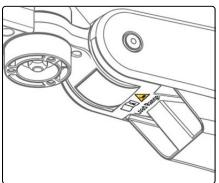
Maximum weight for mounting plate with tilt function.



Counter Balance Load Range: 25 - 45 lb / 11.3 - 20.4 kg or 15 - 30 lb / 6.8 - 13.6 kg

## Safety Label Locations (VHM-PL Series Arms)







Refer to Installation Guide for additional information.



Potential pinch point that may cause personal injury.



Maximum weight for mounting plate with tilt function.



Counter Balance Load Range: 20 - 45 lb / 9.1 - 20.4 kg or 11 - 30 lb / 5.0 - 13.6 kg



