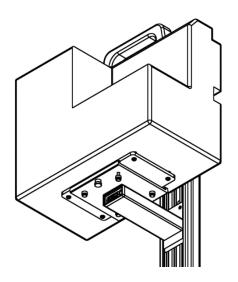


Installation Guide

Fukuda Denshi Flush Mount for DSC-8430

Purpose: To describe mounting of DSC-8430 Flush Mount to Channel

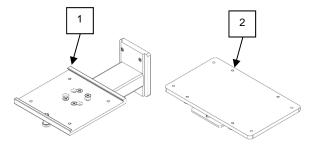


The purpose of this manual is to describe general installation of DSC-8430 Flush Mount to Channel. This manual should be used in conjunction with any instrument-specific installation guides. Please read this manual and all instrument-specific installation material before installing or using this product.

Parts Reference

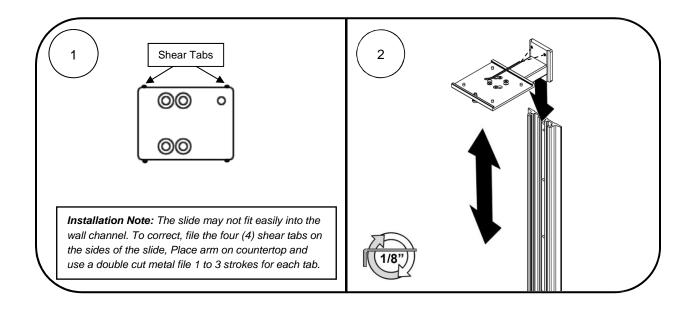
The following parts and hardware are included in this installation kit: (Hardware not shown)

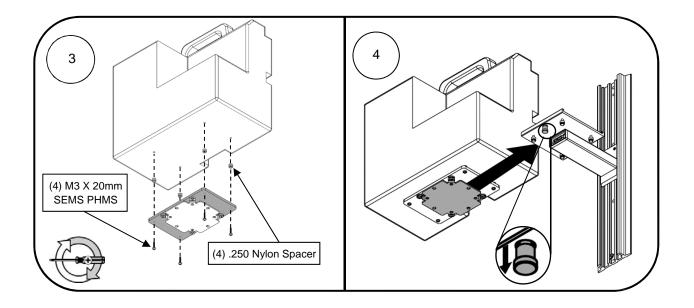
Item #	Description	Qty.
1	Flush Mount	1
2	Slide in Adapter Plate	1
3	M3 x 20mm SEMS Pan Head Machine Screw	4
4	.250 Nylon Spacer	4

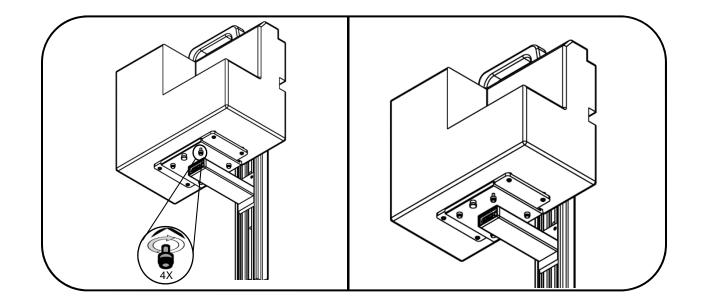


Tools Required:

- 1/8" Hex Wrench (Provided)
- Phillips Screw Driver (Not Provided)
- Metal File or Similar (Not Provided)









Routine Maintenance

Periodically inspect all fasteners associated with the mounting assembly. Tighten or Adjust as necessary for optimal operation and safety.

Cleaning the Mounting Assembly

The mounting assembly may be cleaned with most mild, non-abrasive solutions commonly used in the hospital environment (e.g. diluted bleach, ammonia, or alcohol solutions).

The surface finish will be permanently damaged by strong chemicals and solvents such as acetone or trichloroethylene.

Steel wool or other abrasive material should never be used.

Damaged caused by the use of unapproved substances or processes will not be warranted. We recommend testing of any cleaning solution on a small area of the mounting assembly that is not visible to verify compatibility.

Never submerge or allow liquids to enter the mounting assembly. Wipe any cleaning agents off the mounting assembly immediately using a water-dampened cloth. Dry the assembly thoroughly after cleaning.

CAUTION: GCX makes no claims regarding the efficacy of the listed chemicals or processes as a means for controlling infection. Consult your hospital's infection control officer or epidemiologist. To clean or sterilize mounted devices or accessory equipment, refer to the specific instructions delivered with those products.